TRENDS IN FACILITIES ENGINEERING

Presented by
Tony Gioiello
Chief Harbor Engineer
Port of Los Angeles



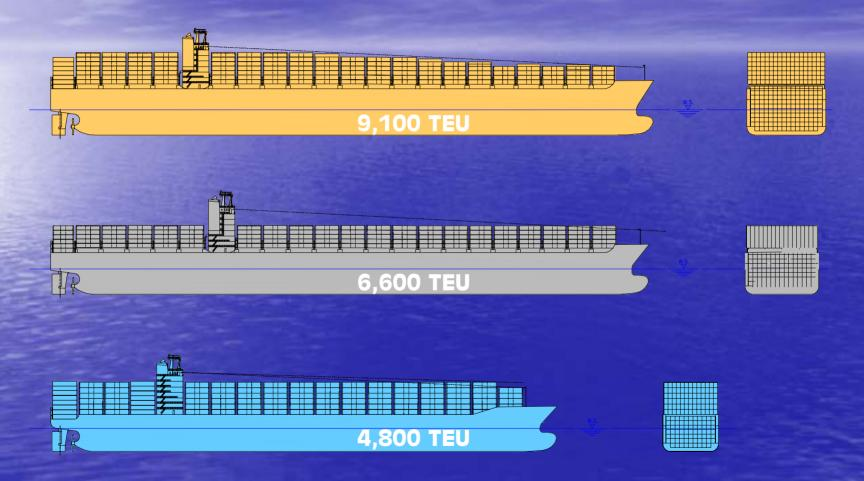


Driving Forces

- Trends in shipping (Larger Container Vessels)
- Container Cargo Growth
- Roadway/Rail Traffic Congestion
- Security
- Environmental Concerns



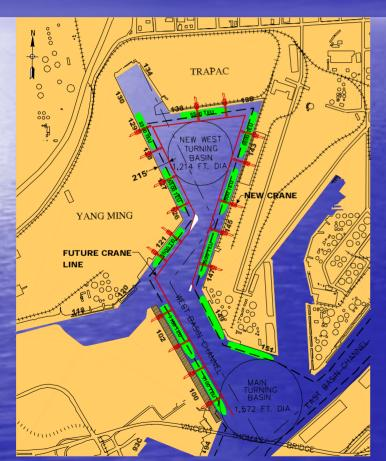


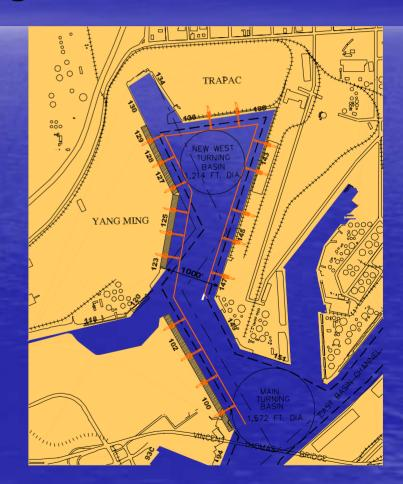






Deeper and Wider Navigation Channels, etc.









Larger Cranes/ Higher Wharf Loads







Larger Cranes/ Higher Wharf Loads









Trends in shipping (Larger Cruise Vessels)

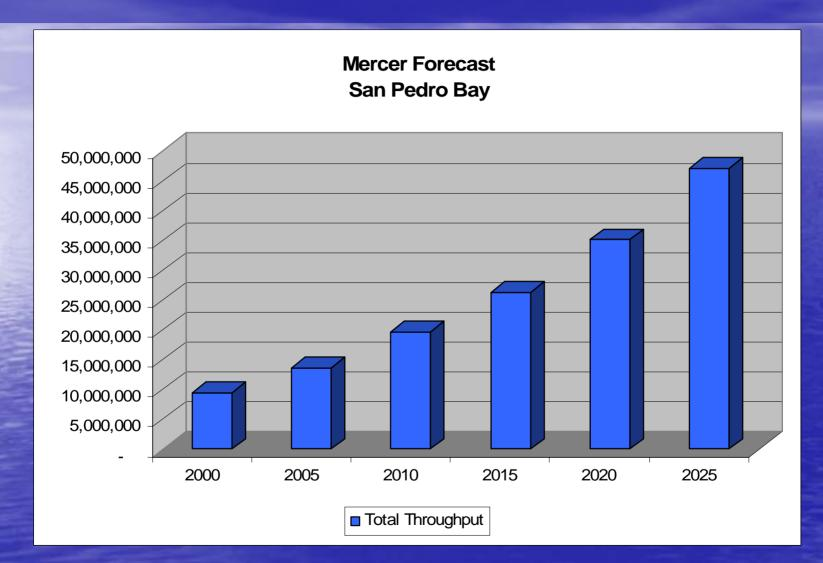


- Deeper Draft
- Higher Air Draft
- Wharf Loads
- ParkingRequirements
- Traffic Control





Container Cargo Growth



































Roadway/Rail Traffic Congestion









Roadway/Rail Traffic Congestion









Security







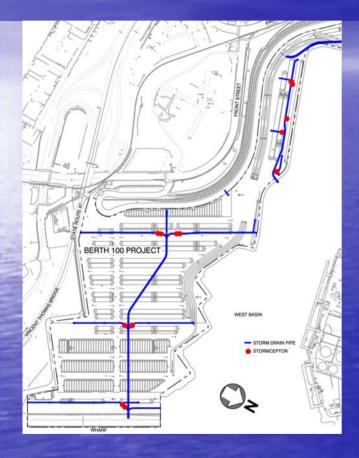
Security


















Leadership in Energy & Environmental Design®

Low Impact Development























Alternative Marine Power (AMP) Wharf-to-Vessel Cable Connections












Alternative Maritime Power (AMP)









Questions?



